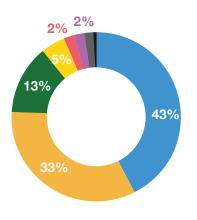
## UNIVERSITY OF CALIFORNIA

National Center for Free Speech and Civic Engagement

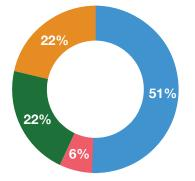
# A DEMOGRAPHIC PORTRAIT OF **UNIVERSITY OF CALIFORNIA MUSLIM STUDENTS**

As the population of young Muslim Americans increases, U.S. educational institutions need to be prepared to address the needs of this racially-heterogeneous community. This infographic begins to describe the demographic characteristics of the Muslim students at the University of California. Findings are based on a representative sample of over 54.000 undergraduate students, including over 1.000 Muslim students, who responded to the 2016 University of California Undergraduate Experience Survey (UCUES). Results suggest UC Muslim students are a diverse group of students that exhibit different demographic and student characteristics. For example, though Muslims are religious minorities on UC campuses, they are a racially heterogeneous group with majority immigrant backgrounds. Most Muslim students are women, enroll in STEM, and come from middle class backgrounds. Muslim students are represented among international students, first generation college students, transfer students, and students who participate in student organizations. In fact, Muslim students are more active than most groups and tend to be politically more liberal compared to their religious and nonreligious peers.



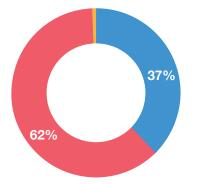
## **Muslim Students Are Religious Minorities on Campus**

Muslim students are only about 2% of the University of California (UC) student population. The majority are nonreligious students (43%) and Christian (33%).

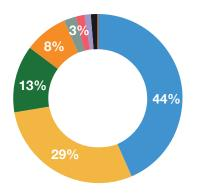


## About Half of Muslim International Students Identify as Middle Eastern North African

Among Muslim students attending the UC about (8%) are international students. About half of them identify as Middle Eastern African/White (51%) followed by an equal amount of South Asian and Southeast Asians, and only 6% identify as Black/African.

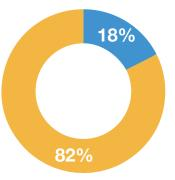


**Majority of Muslim Students** Are Women Within the Muslim community, the majority identify as women (62%).

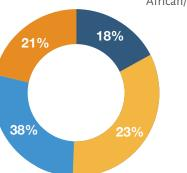


**Muslim Students Are Racially Diverse** 

Muslim students are a raciallyheterogeneous group—they comprise a large percentage of students who identify as Middle Eastern North African (designated White) (44%), South Asian (29%), Southeast Asian (13%), and African/Black/Caribbean (8%)

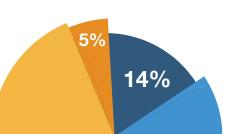


A Majority of Muslim Students **Come from Immigrant Backgrounds** A significantly higher percentage of Muslim students come from immigrant backgrounds (1.5 and second generation) (82%) compared to all other UC students (52%).



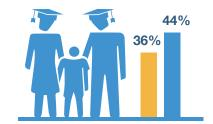
## **Muslim Students Have Different Social Class Backgrounds**

Muslim students vary on social class from middle class (38%), working class (23%), upperclass/wealthy (21%) and low-income (18%).

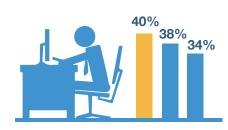


## A Higher Percentage of Muslims Are in STEM

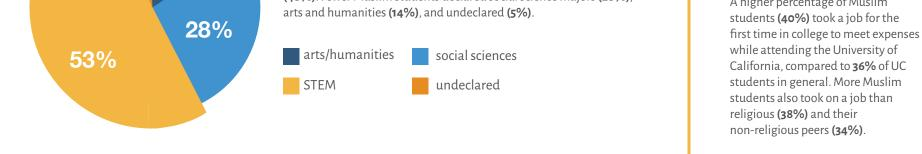
Among religious and non-religious students, a significantly higher percentage of Muslim students enrolled in STEM (53%) compared to other religious students (43%) and other non-religious students (48%). Fewer Muslim students declared social science majors (28%)

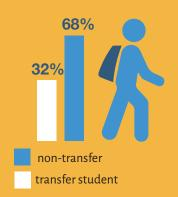


**Most Muslim Students Have Parents with College Degrees** Among UC students about **44%** are first generation in their families to obtain a college degree compared to 36% of Muslim students.

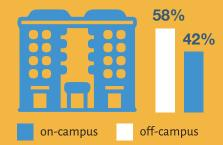


**Muslim Students Are More Likely** to Work During College





**Most Muslim Students Are Not Transfer Students** About 20% of UC students were transfer students in 2016. The percentage of Muslim transfer students is slightly higher than all UC students (32%), but most remain non-transfer students (68%).



## **Most Muslim Students Live off Campus** About the same amount of UC

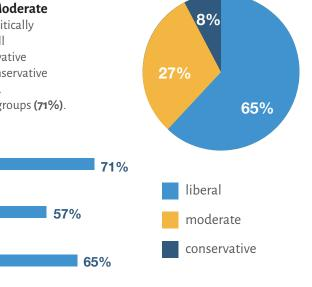
students (56%) and Muslim students live off campus (58%)

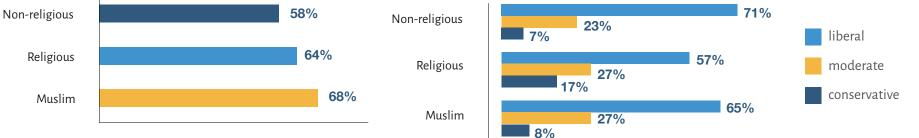
## **More Muslim Students Participate** in Student Organizations

In general, more than half of UC students participate in a student organization (61%). Muslim students are more likely to participate in student organizations (68%) compared to their religious (64%) and nonreligious peers (58%).

#### Majority of Muslim Students Are Liberal or Moderate Like most UC students (63%), Muslim students politically

identify as liberal or very liberal (65%). Only a small percentage consider themselves politically conservative (8%). Other religious students tend to be more conservative (17%) and less liberal (57%) than Muslim students. Nonreligious students are more liberal than both groups (71%).





Funding for this study was provided by the University of California National Center for Free Speech and Civic Engagement. Data for this report was provided by Institutional Research, Assessment, and Policy Studies (IRAPS) at UC Santa Cruz (UCSC).

The author is a Ph.D. Candidate at the University of California, Santa Cruz. Contact: snojan@ucsc.edu.

Suggested citation: Nojan, Saugher. 2020. "Examining Civic Engagement and Campus Climates among University of California Muslim Students." University of California, National Center for Free Speech and Civic Engagement. Accessed: freespeechcenter.universityofcalifornia.edu/ fellows-19-20/nojan-research.

@ucfreespeechctr

UCUES 2016 survey guestions can be found here.



**UNIVERSITY** National Center CALIFORNIA Civic Engagement

freespeechcenter.universityofcalifornia.edu